

Cylinders in fires

When a filled cylinder is exposed to excessive heating there is a risk of bursting due to two effects:

- (i) The product expands, due to the increase in temperature and exerts a greater pressure on the cylinder wall.
- (ii) The cylinder body itself is weakened due to the rise in temperature.

If the cylinder bursts:

- Pieces of exploded metal may be sent hurtling through the air for distances of up to 300m.
- The product will escape into the atmosphere

This can induce further problems.

- Release of flammable and oxidising products will intensify the fire.
- Toxic or corrosive products may be released.
- Gases such as LPG if released are highly explosive in the right mixtures with air and, being denser than air, may collect in low lying spaces creating an explosion risk away from the cylinder itself.

Some cylinders are fitted with pressure relieving

devices. These operate by releasing product once the pressure in the cylinder has risen to dangerous levels, due to a rise in temperature. Therefore care must be taken in fire conditions, as product may still be escaping even if the cylinder appears to be intact.

Dealing with cylinders in fires

In all cases:

- Raise the alarm and evacuate the area.
- Contact the emergency services
- Inform them of the number, type and location of the cylinders where possible.
- If possible, cool the cylinders from a safe distance.
- Advise Air Products on 0500 020202.

Do not approach cylinders that are involved in the fire until you have been advised by the emergency services that it is safe to do so.

If cylinders containing toxic or corrosive gases are present it may also be necessary to call in persons with specialist knowledge to provide help and advice. Depending on the nature of the product, an area downwind of the fire may have to be evacuated. Once the emergency services arrive, they will establish a 200m hazard zone. Cylinders directly involved must be sprayed with copious amounts of water. The use of fire water monitors is advisable since they allow fire fighters to withdraw to a safe position.





Once the fire is extinguished, continue to cool until the cylinders are no longer steaming. At this point approach the cylinders with caution, having tested the atmosphere with relevant

safety instruments.

Feel the cylinders with the bare hand. If they are warm, continue to spray until cold.



At this point cylinders which have fallen over should be removed from the scene of the fire.

Acetylene cylinders and the wetting test

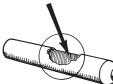
Acetylene cylinders are unique in their design due to the special properties of the product itself.

Acetylene gas is highly unstable so that once energy is supplied, it will decompose into carbon and hydrogen, emitting a large quantity of

energy in the form of heat.

At atmospheric pressure this decomposition is limited. However, once the gas is compressed decomposition progresses much more easily

throughout the entire mass of the gas and this can lead to an explosion.



In order to store and transport acetylene safely, the cylinders are filled with a porous material known as the Mass.

A solvent, usually acetone, absorbs the acetylene and /



fills the pores creating tiny pockets of the gas. In this way decomposition is limited and an explosion becomes very unlikely.

The mass is only effective as long as its structure is in sound condition. The mass can be damaged by blows to the cylinder or if the cylinder is dropped from height.

If the mass is damaged, the risk of decomposition increases. This

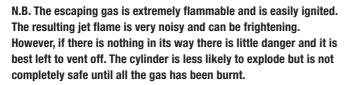


decomposition reaction will also be accelerated if significant leakage occurs.

Acetylene cylinders will burst if exposed to excessive heating.

As a safety measure some acetylene cylinders are fitted with

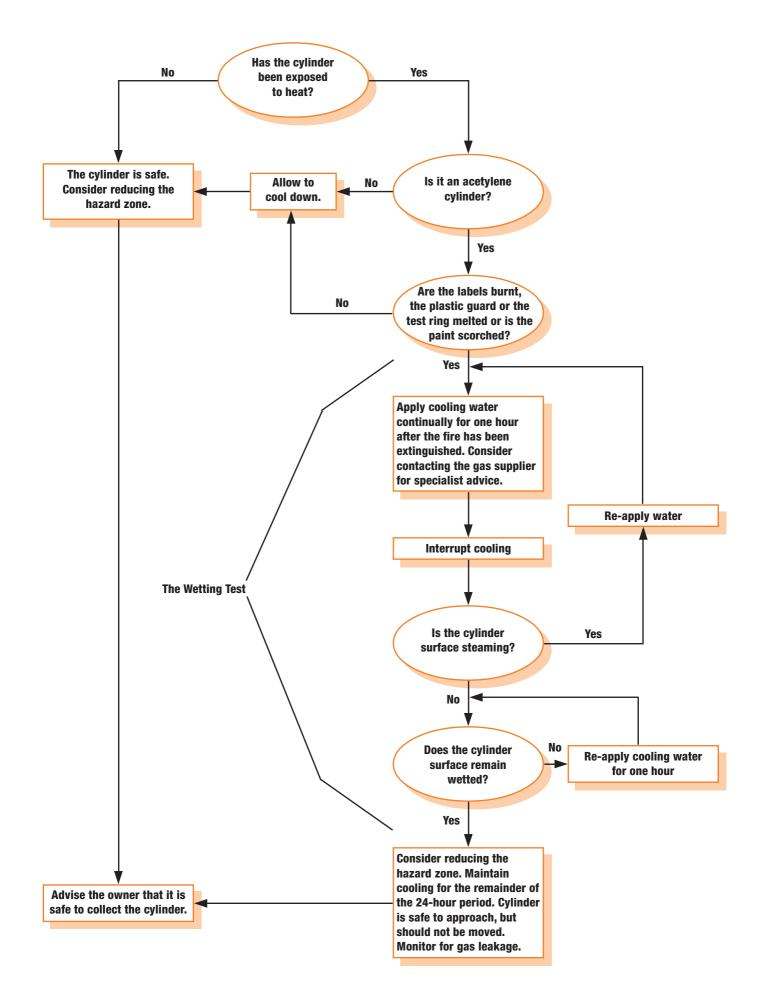
a fusible plug. Once the temperature reaches 100°C, the fusible plug will melt allowing the gas to escape, relieving the pressure inside the cylinder.



Acetylene has a wide flammability range in air and, being only slightly less dense than air, mixes very easily with it creating an explosive atmosphere. Therefore it is advisable to store these cylinders outside or in well ventilated areas, away from other flammable materials and sources of ignition.

Upon arrival at an incident the fire brigade will set up a hazard zone (could be 200m or more). If identification of the cylinders cannot be established, or the cylinders are identified as acetylene, the wetting test should be used to make them safe.

Procedures for dealing with gas cylinders involved in a fire



tell me more www.airproducts.co.uk

In the event of an emergency, call Air Products on 0500 020202.

Disclaimer

Entire contents © 2003 by Air Products and Chemicals, Inc. All rights reserved. Reproduction of this publication in any form without prior permission is forbidden. The information contained in this publication is for guidance only and Air Products disclaims all warranties as to the accuracy, completeness or adequacy of such information. Air Products accepts no liability for errors, omissions or inadequacies in this information or for its interpretation. Any opinions expressed in this publication are subject to change without notice.

Air Products PLC, 2 Millennium Gate, Westmere Drive, Crewe CW1 6AP, United Kingdom Tel +44(0)1270 614007 Fax +44(0)1270 259434 e-mail info@apci.com

© Air Products and Chemicals, Inc. 2001